Container Orchestration in Edge and Fog Computing Environments for Real-Time IoT Applications



Zhiyu Wang, Mohammad Goudarzi, Jagannath Aryal, and Rajkumar Buyya

Abstract Resource management is the principal factor to fully utilize the potential of Edge/Fog computing to execute real-time and critical IoT applications. Although some resource management frameworks exist, the majority are not designed based on distributed containerized components. Hence, they are not suitable for highly distributed and heterogeneous computing environments. Containerized resource management frameworks such as FogBus2 enable efficient distribution of framework's components alongside IoT applications' components. However, the management, deployment, health check, and scalability of a large number of containers are challenging issues. To orchestrate a multitude of containers, several orchestration tools are developed. But, many of these orchestration tools are heavyweight and have a high overhead, especially for resource-limited Edge/Fog nodes. Thus, for hybrid computing environments, consisting of heterogeneous Edge/Fog and/or Cloud nodes, lightweight container orchestration tools are required to support both resourcelimited resources at the Edge/Fog and resource-rich resources at the Cloud. Thus, in this paper, we propose a feasible approach to build a hybrid and lightweight cluster based on K3s, for the FogBus2 framework that offers containerized resource management framework. This work addresses the challenge of creating lightweight computing clusters in hybrid computing environments. It also proposes three design patterns for the deployment of the FogBus2 framework in hybrid environments, including (1) Host Network, (2) Proxy Server, and (3) Environment Variable. The performance evaluation shows that the proposed approach improves the response time of real-time IoT applications up to 29% with acceptable and low overhead.

Keywords Edge computing \cdot Fog computing \cdot Container orchestration \cdot Internet of Things \cdot Resource management framework

Z. Wang · M. Goudarzi · J. Aryal · R. Buyya (🖂)

Cloud Computing and Distributed Systems (CLOUDS) Laboratory, School of Computing and Information Systems, The University of Melbourne, Melbourne, Australia e-mail: rbuyya@unimelb.edu.au

[©] The Author(s), under exclusive license to Springer Nature Singapore Pte Ltd. 2023 R. Buyya et al. (eds.), *Computational Intelligence and Data Analytics*,

Lecture Notes on Data Engineering and Communications Technologies 142, https://doi.org/10.1007/978-981-19-3391-2_1

1 Introduction

With the rapid development of hardware, software, and communication technology, IoT devices have become dominant in all aspects of our lives. Traditional physical devices are connected in the Internet of Things (IoT) environment to perform humanoid information perception and collaborative interaction. They realize selflearning, processing, decision-making, and control, thereby completing intelligent production and service and promoting the innovation of people's life and work patterns [1].

On this premise, Cloud computing, with its powerful computing and storage capabilities, becomes a shared platform for IoT big data analysis and processing. In most cases, IoT devices offload complex applications to the Cloud for storage and processing, and the output results are then sent from the Cloud to IoT devices [2, 3]. As a result, users do not have concerns about insufficient storage space or computational capacity for IoT devices. However, with the explosive growth in the number of IoT devices, nowadays, the amount of raw data sensed and acquired by the IoT has been significantly increasing. Consequently, filtering, processing, and analyzing the massive amount of data in a centralized approach has become an inevitable challenge for the Cloud computing paradigm [3, 4].

Moreover, the number of real-time IoT applications has been significantly increased. These applications require resources that support fast processing and low access latency to minimize the total response time [5]. Some examples of these applications are autonomous robots and disaster management applications (e.g., natural hazard management).

1.1 Case Study: Natural Disaster Management (NDM)

NDM comprises four phases, namely Prevention, Preparedness, Response, and Recovery. It is commonly referred to as the PPRR framework for disaster management. These four phases are not linear and independent as they overlap and support each other for a better balance between risk reduction and community resilience for better response and effective recovery. Geo-spatial solutions for different phases are in offer in practice considering the availability of big earth observation satellite data achieved from various satellite missions and IoT-enabled ground-based sensor information [6]. However, the optimal fusion of satellite-based sensors and IoT sensors can provide accurate and precise information in the case of natural disasters. As presented in Figs. 1 and 2, for the case of bushfire problems in Australia, satellite-based sensors and IoT-based sensors have been used in an ad hoc manner to inform the end users. For example, repositories of satellite data are being used for the live alert feeds by the emergency services in different states. The potential of satellite data and their fusion in extracting the optimal information in real time is a challenge due to the granularity



Fig. 1 A visualization framework on how satellite and ground-based sensors can be fused utilizing distributed computing paradigm such as edge computing in providing accurate real-time information to end users

of sensor-specific spatial data structure on spatial, spectral, temporal, and radiometric resolutions. With the IoT-based real-time information, there is a strong potential to validate and calibrate the satellite information captured in different resolutions to inform bushfire alerts in space and time. For example, early bushfire detection, nearreal-time bushfire progression monitoring, and post-fire mapping and analysis are possible with the optimal integration of ground-based sensors to the satellite-based sensor's information. The framework of integrating sensors and providing accurate information to end users in real time will help in saving lives and properties.

1.2 Edge and Fog Computing

For smooth and efficient execution of IoT applications, distributed computing paradigms, called Edge and Fog computing, have been emerged. They concentrate data and processing units as close as possible to the end users, as opposed to the

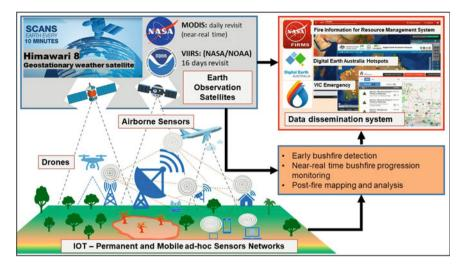
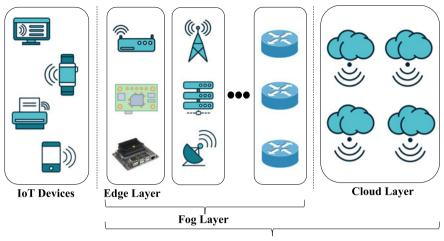


Fig. 2 A detailed system model on various sensors integration and their utilization in disseminating data to inform end users

traditional Cloud computing paradigm that concentrates data and processing units in Cloud data centers [7]. The key idea behind Edge and Fog computing is to bring Cloud-like services to the edge of the network, resulting in less application latency and a better quality of experience for users [8, 9]. Edge computing can cope with medium to lightweight tasks. However, when the users' requirements consist of complex and resource-hungry tasks, Edge devices are often unable to efficiently satisfy those requirements since they have limited computing resources [7, 10]. To address these challenges, Fog computing, also referred to as hybrid computing, is becoming a popular solution. Figure 3 depicts an overview of the Fog/Hybrid computing environment. In our view, Edge computing only harnesses the closest resources to the end users while Fog computing uses deployed resources at Edge and Cloud layers. In such computing environments, Cloud can act as an orchestrator, which is responsible for big and long-period data analysis. It can operate in areas such as management, cyclical maintenance, and execution of computation-intensive tasks. Fog computing, on the other hand, efficiently manages the analysis of real-time data to better support the timely processing and execution of latency-sensitive tasks. However, in practice, contradicting the strong market demand, Fog computing is still in its infancy, with problems including no unified architecture, the large number and wide distribution of Edge/Fog nodes, and lack of technical standards and specifications.

Meanwhile, container technology has been significantly developing in recent years. Compared with physical and virtual machines, containers are very lightweight, simple to deploy, support multiple architectures, have a short start-up time, and are easy to expand and migrate. These features provide a suitable solution to the problem of severe heterogeneity of Edge/Fog nodes [11]. Container technology is being dominantly used by industry and academia to run commercial, scientific, and big



Fog/Hybrid Computing Paradigm

Fig. 3 Overview of Fog/Hybrid computing environment

data applications, build IoT systems, and deploy distributed containerized resource management frameworks such as FogBus2 framework [12]. FogBus2, which is a distributed and containerized framework, enables fast and efficient resource management in hybrid computing environments.

Considering the ever-increasing number of containerized applications and frameworks, efficient management and orchestration of resources have become an important challenge. While container orchestration tools such as Kubernetes have become the ideal solution for managing and scaling deployments, nodes, and clusters in the industry today [13], there are still many challenges with their practical deployments in hybrid computing environments. Firstly, orchestration techniques need to consider the heterogeneity of computing resources in different environments for complete adaptability. Secondly, the complexity of installing and configuring hybrid computing environments should be addressed when implementing orchestration techniques. Thirdly, a strategy needs to be investigated to solve potential conflicts between orchestration techniques and the network model in the hybrid computing environment. Also, as Edge/Fog devices are resource-limited, lightweight orchestration techniques should be deployed to free up the resources for the smooth execution of end-user applications. Finally, integrating containerized resource management frameworks with lightweight orchestration tools is another important yet challenging issue to support the execution of a diverse range of IoT applications.

To address these problems, this paper investigates the feasibility of deploying container orchestration tools in hybrid computing environments to enable scalability, health checks, and fault tolerance for containers.

The main contributions of this paper can be summarized as follows:

- Presents feasible designs for implementing container orchestration techniques in hybrid computing environments.
- Proposes three design patterns for the deployment of the FogBus2 framework using container orchestration techniques.
- Puts forward the detailed configurations for the practical deployment of the Fog-Bus2 framework using container orchestration tools.

The rest part of the paper is organized as follows. Section 2 provides a background study on the relevant technologies and reviews the container orchestration techniques in Fog computing environments. Section 3 describes the configuration properties of the K3s cluster and the detailed implementation of deploying the FogBus2 framework into the K3s cluster. Section 4 presents the performance evaluation. Finally, Sect. 5 concludes the paper and presents future directions.

2 Background Technologies and Related Work

This section discusses the resource management framework and container orchestration tools, including the FogBus2 framework and K3s. Moreover, it also reviews the existing works on container orchestration in the Cloud and Edge/Fog computing environments.

2.1 FogBus2 Framework

FogBus2 [12] is a lightweight distributed container-based framework, developed from scratch using Python programming language, enabling distributed resource management in hybrid computing environments. It integrates edge and Cloud environments to implement multiple scheduling policies for scheduling heterogeneous IoT applications. In addition, it proposes an optimized genetic algorithm for fast convergence of resource discovery to implement a scalable mechanism that addresses the problem that the number of IoT devices increases or resources become overloaded. Besides, the dynamic resource discovery mechanism of FogBus2 facilitates the rapid addition of new entities to the system. Currently, several resource management policies and IoT applications are integrated with this framework. FogBus2 contains five key containerized components, namely *Master, Actor, RemoteLogger, TaskExecutor*, and *User*, which are briefly described below.

- *Master*: It handles resource management mechanisms such as scheduling, scalability, resource discovery, registry, and profiling. It also manages the execution of requested IoT applications.
- *Actor*: It manages the physical resources of the node on which it is running. Also, it receives commands from the *Master* component and initiates the appropriate *Task Executor* components based on each requested IoT application.

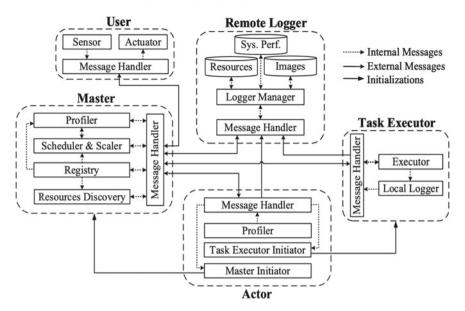


Fig. 4 Key components of FogBus2 [12]

- *Remote Logger*: It collects periodic or event-driven logs from other components (e.g., profiling logs, performance metrics) and stores them in persistent storage using either a file system or database.
- *TaskExecutor*: Each IoT application consists of several dependent or independent tasks. The logic of each task is containerized in one *TaskExecutor*. Accordingly, it executes the corresponding task of the application and can be efficiently reused for other requests of the same type.
- User: It runs on the user's IoT device and handles the raw data received from sensors and processed data from *Master*. It also sends placement requests to the *Master* component for the initiation of an IoT application.

Figure 4 shows an overview of the five main components of the FogBus2 and their interactions.

2.2 K3s: Lightweight Kubernetes

K3s is a lightweight orchestration tool designed for resource-limited environments, suitable for IoT and Edge/Fog computing [14]. Compared to Kubernetes, K3s is half the size in terms of memory footprint, but API consistency and functionality are not compromised [15]. Figure 5 shows the architecture of a K3s cluster containing one server and multiple agents. Users manage the entire system through the K3s server and make appropriate usage of the resources of the K3s agents in the cluster to

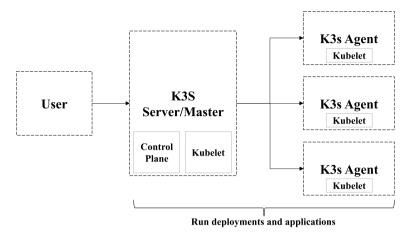


Fig. 5 The architecture of a single server K3s cluster

achieve optimal operation of applications and services. K3s clusters allow pods (i.e., the smallest deployment unit) to be scheduled and managed on any node. Similar to Kubernetes, K3s clusters also contain two types of nodes, with the server running the control plane components and kubelet (i.e., the agent that runs on each node), and the agent running only the kubelet [16]. Typically, a K3s cluster carries a server and multiple agents. When the URL of a server is passed to a node, that node becomes an agent; otherwise, it is a server in a separate K3s cluster [14, 16].

2.3 Related Work

Rodriguez et al. [17] investigates multiple container orchestration tools and proposes a taxonomy of different mechanisms that can be used to cope with fault tolerance, availability, scalability, etc. Zhong et al. [18] proposed a Kubernetes-based container orchestration technique for cost-effective container orchestration in Cloud environments. The FLEDGE, developed by Goethals et al. [19], implements container orchestration in an Edge environment that is compatible with Kubernetes. Pires et al. [20] proposed a framework, named Caravela, that employs a decentralized architecture, resource discovery, and scheduling algorithms. It leverages users' voluntary Edge resources to build an independent environment where applications can be deployed using standard Docker containers. Alam et al. [21] proposed a modular architecture that runs on heterogeneous nodes. Based on lightweight virtualization, it creates a dynamic system by combining modularity with the orchestration provided by the Docker Swarm. Ermolenko et al. [22] studied a framework for deploying IoT applications based on Kubernetes in the Edge-Cloud environment. It achieves lightweight scaling of task-based applications and allows the addition of external data warehouses.

In the current literature, some techniques such as [18, 22] use Kubernetes directly on Edge/Fog nodes, which have a high overhead on resource-limited Edge/Fog nodes. Some techniques such as [21] are restricted to run a master node (i.e., server) only on the Cloud, which does not support different cluster deployment approaches. Moreover, some orchestration techniques such as [20] are only working with nodes with public IP addresses, which restricts many use-cases in Edge/Fog computing environments where nodes do not have public IP addresses. Considering the current literature, there exists no lightweight container orchestration technique for the complete deployment of containerized resource management frameworks in hybrid computing environments, where heterogeneous nodes are distributed in Edge/Fog and Cloud computing environments.

3 Container Orchestration Approach

In this section, we propose a feasible approach for deploying container orchestration techniques in hybrid computing environments. First, we present a high-level overview of the design. Next, we introduce the concrete implementation details of the proposed approach.

3.1 Overview of the Design

To build a complete hybrid computing environment for different IoT scenarios, we use several Cloud and Edge/Fog nodes. We choose K3s as the backbone for the hybrid computing environment because it only occupies less than half of the resources of Kubernetes, but fully implements the Kubernetes API, and is specially optimized for the resource-constrained nodes at the Edge/Fog layer. In practice, we use three Cloud instances at the Cloud layer and create several Linux virtual machines (aligned with hardware specification of Raspberry Pi Zero) as our Edge/Fog nodes. Our Cloud nodes have public IP addresses while Edge/Fog nodes do not hold public IP addresses. To address this problem, we use Wireguard to set up a lightweight Peer-to-Peer (P2P) VPN connection among all nodes. After creating the hybrid computing environment, we start to embed the FogBus2 resource management framework into it. To take advantage of the container orchestration tool, we allocate only one container to each Pod created by K3s, with only one component of the FogBus2 framework running inside each container. Also, to balance the load on each node between clusters, we assign pods to different nodes. The initialization of the FogBus2 components requires the binding of the host IP address, which will be used to pass information between the different components. This means that in K3s clustering, the FogBus2 component needs to bind the IP address of the pod, which poses a difficulty for the

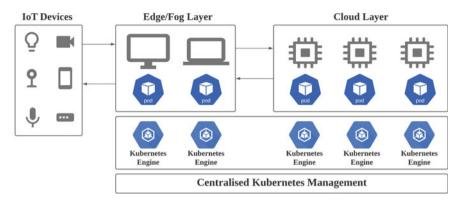


Fig. 6 Overview of the design pattern

implementation, as usually the pod is created at the same time as the application is deployed. To address this challenge, we evaluate three approaches and finally decide to use host network mode to deploy the FogBus2 framework in the K3s hybrid environment. Host network mode allows pods to use the network configuration of virtual instances or physical hosts directly, which addresses the communication challenge of the FogBus2 components and the conflict between K3s network planning service and VPN. Figure 6 shows a high-level overview of our proposed design pattern.

3.2 Configuration of Nodes

The deployed hybrid computing environment consists of several instances, labeled A through E. The node list, computing layer, specifications, public network IP address, and private network IP address, after the VPN connection is established, are given in Table 1.

3.3 P2P VPN Establishment

As shown in Table 1, Cloud nodes have public IP addresses, while in most cases, devices in the Edge/Fog environment do not have public IP addresses. In this case, in order to build a hybrid computing environment, we need to establish a VPN connection to integrate the Cloud and Edge/Fog nodes. We use Wireguard to establish a lightweight P2P VPN connection between all the nodes. In the implementation,

Node tag	Node name	Computing layer Specifications	Specifications	Public IP	Private IP	Port	Preparation
4	Nectar1	Cloud	16-core CPU, 64 GB RAM	16-core CPU, 64 45.113.235.156 GB RAM	192.0.0.1	Auto assign	Docker
m	Nectar2	Cloud	2-core CPU, 9 GB RAM	45.113.232.199	192.0.0.2	Auto assign	Docker
(7)	Nectar3	Cloud	2-core CPU, 9 GB RAM	45.113.232.232	192.0.0.3	Auto assign	Docker
0	VM1	Edge	1-core CPU, 512 MB RAM	1	192.0.0.4	Auto assign	Docker
[7]	VM2	Edge	1-core CPU, 512 MB RAM	1	192.0.0.5	Auto assign	Docker

```
# *** For worker04 Only ***
[Interface]
PrivateKey = qA+AhTAA+Y5MQFW8tQ/3YbqH3XvNo3VDlba3wlyiLnM=
Address = 192.0.0.5/24
ListenPort = 4999
[Peer]
# master
PublicKey = sZgxVFEs04zxIA9N0dWIo7SHn5vHMIgrRGOk0tkpCnE=
Endpoint = 45.113.235.156:4999
AllowedIPs = 192.0.0.1/32
PersistentKeepalive = 15
[Peer]
# worker01
PublicKey = JiuDTBe26S9rqPyR0tbTsgNQ7M9+eBM51IsbeuN2gUk=
Endpoint = 45.113.232.199:4999
AllowedIPs = 192.0.0.2/32
PersistentKeepalive = 15
[Peer]
# worker02
PublicKey = VER51sB6VsTanrEwkVS0DDlBieZnC1Refdnw/P0r7VU=
Endpoint = 45.113.232.232:4999
AllowedIPs = 192.0.0.3/32
PersistentKeepalive = 15
[Peer]
# worker03
PublicKey = 9kSrAu7K4NVoOGk37bGXY7F/m+8XGANX0YlZNuMzu34=
Endpoint = 192.168.0.40:4999
AllowedIPs = 192.0.0.4/32
PersistentKeepalive = 15
```

Fig. 7 A sample configuration script for the Wireguard

we install the Wireguard on each node and generate the corresponding configuration scripts (based on the FogBus2 VPN scripts) to ensure that each node has direct access to all other nodes in the cluster. A sample configuration script for the Wireguard VPN, derived from FogBus2 scripts, is shown in Fig. 7.

12

Container Orchestration in Edge and Fog Computing ...

NAME	STATUS	ROLES	AGE	VERSION
worker04	Ready	<none></none>	15d	v1.21.5+k3s1
worker03	Ready	<none></none>	15d	v1.21.5+k3s1
worker01	Ready	<none></none>	15d	v1.21.5+k3s1
worker02	Ready	<none></none>	15d	v1.21.5+k3s1
master	Ready	control-plane,master	15d	v1.21.5+k3s1

Fig. 8 K3s deployment in computing environment

3.4 K3s Deployment

The K3s server can be located at the Cloud or at the edge, while the remaining four nodes act as K3s agents. As the aim of this research is to enable container orchestration on the FogBus2 framework, we need to install and enable Docker on both the server and agents before building K3s. First, we install and start the K3s server in Docker mode. K3s allows users to choose the appropriate container tool, but as all components of FogBus2 run natively in Docker containers, we use Docker mode to initialize the K3s server to allow it to access the Docker images. Then, we extract a token from the server, which will be used to join other agents to the server. After that, we install the K3s on each agent, specifying the IP of the server and the token obtained from the server during installation to ensure that all agents can properly connect to the server. Figure 8 shows the successful deployment of the K3s cluster.

3.5 Fogbus2 Framework Integration

In the native design of the FogBus2 framework, all components are running in containers. The pod, as the smallest unit created and deployed by K3s, can wrap one or more containers. Any containers in the same pod will share the same namespace and local network. Containers can easily communicate with other containers in the same or different pod as if they were on the same machine while maintaining a degree of isolation. So first, we are faced with the choice of assigning only one container per pod (i.e., a component that the FogBus2 framework is built on) or allowing each pod to manage multiple containers. The former design would balance the load on K3s nodes as much as possible to facilitate better management by the controller, while the latter design would reduce the time taken to communicate between components and provide faster feedback to users. We decide to adopt the former design to achieve batch orchestration and self-healing from failures.

In order to integrate all types of FogBus2 framework's components into K3s, we first define the YAML deployment files for necessary components. This file is used to provide the object's statute, which describes the expected state of the object, as well

as some basic information about the object. In our work, the YAML deployment file serves to declare the number of replicas of the pod, the node it is built on, the name of the image, the image pulling policy, the parameters for application initialization, and the location of the mounted volumes. Code Snippet 1 illustrates the YAML deployment file for the *Master* component of the FogBus2 framework.

```
# YAML deployment file for the Master component
2 # of the FogBus2 framework
apiVersion: apps/v1
4 kind: Deployment
5 metadata:
    labels:
      app: fogbus2-master
    name: fogbus2-master
 spec:
   replicas: 1
10
    selector:
     matchLabels:
        app: fogbus2-master
    strategy:
      type: Recreate
    template:
      metadata:
        labels:
          app: fogbus2-master
20
      spec:
        containers:
        - env:
           - name: PGID
            value: "1000"
24
          - name: PUID
             value: "1000"
26
          - name: PYTHONUNBUFFERED
            value: "0"
          - name: TZ
29
             value: Australia/Melbourne
          image: cloudslab/fogbus2-master
          imagePullPolicy: ""
          name: fogbus2-master
          args: ["--bindIP", "192.0.0.1",
"--bindPort", "5001",
                 "--remoteLoggerIP", "192.0.0.1",
36
                 "--remoteLoggerPort", "5000",
                 "--schedulerName", "RoundRobin",
38
                 "--containerName"
                 "TempContainerName"]
40
          resources: {}
41
          volumeMounts:
           - mountPath: /var/run/docker.sock
43
            name: fogbus2-master-hostpath0
44
45
           - mountPath: /workplace/
            name: fogbus2-master-hostpath1
46
           - mountPath: /workplace/.mysql.env
```

Container Orchestration in Edge and Fog Computing ...

```
name: fogbus2-master-hostpath2
48
        restartPolicy: Always
50
        serviceAccountName:
        nodeName: master
        hostNetwork: true
        volumes:
        - hostPath:
            path: /var/run/docker.sock
56
          name: fogbus2-master-hostpath0
        - hostPath:
            path: /home/hehe/FogBus2/containers
58
                   /master/sources
          name: fogbus2-master-hostpath1
60
        - hostPath:
            path: /home/hehe/FogBus2/containers
                   /master/sources/.mysql.env
          name: fogbus2-master-hostpath2
65 status: {}
```

Code Snippet 1 The YAML deployment file for the Master component of the FogBus2 framework

In the communication design of the FogBus2 framework, the initialization of components requires the binding of the host IP address, which will be used to pass information between components. For example, when a *Master* component is created, the IP address of the host will be passed in as a required parameter, which will also be passed in as a necessary parameter to initializing the Actor component. Because the FogBus2 framework has some generic functions that will be used by multiple or all components, the Master component will send its assigned host/VPN IP address to the Actor component and requests to return the information to this address. If this IP address is not the same as the IP address used to initialize the Actor component, communication cannot be correctly established. When the FogBus2 framework is deployed using Docker Compose (e.g., the native way that FogBus2 is deployed), communication between the components is smooth because the containers are running directly on the host. However, when the FogBus2 framework starts in K3s, the communication mechanism between the components should be updated since containers are running in pods and each pod has its own IP address. Components cannot listen to the IP address of the host because, by default, the pod's network environment is separate from the host, which poses a challenge for the deployment of the FogBus2 framework. To cope with this problem, we propose the following three design models.

Host Network When starting FogBus2 components in a K3s cluster, instead of using the cluster's own network services, we use the host's network configuration directly. Specifically, we connect each pod directly to the network of its host. In this case, the components in the FogBus2 framework can be bound directly to the host's network at initialization, and the IP address notified to the target component is the same as the one configured by the target component at initialization. This design implements the following functions for the FogBus2 framework:

- **Batch Orchestration**: It allows containers to be orchestrated across multiple hosts. In contrast, the native FogBus2 uses docker-compose, which can only create a single container instance locally.
- Health Check: The system knows when the container is ready and can start accepting traffic.
- **Self-healing from Failure**: When a running pod stops abnormally or is deleted by mistake, the system can restart the pod.
- **Dynamic Change**: Users can dynamically change the resources limit of the running pods, including the size of physical memory footprint, the number of physical CPUs, etc.
- **Resource Utilization**: The system can distribute each application on each node and choose the one with the lowest physical resource usage to deploy.

However, this design pattern sacrifices some of the functionality of K3s. When pods are connected directly to the network environment where the hosts are located, the K3s controller will not be able to optimally manage all the containers within the cluster because these services require the K3s controller to have the highest level of access to the network services used by the pods. If the pods are on a VPN network, we will not be able to implement all the features of K3s. We use Host Network mode to deploy the FogBus2 framework in the K3s cluster in this paper.

Proxy Server As the problem stems from a conflict between the communication design of the FogBus2 framework and the communication model between pods in the K3s cluster, we can create a proxy server that defines the appropriate routing policies to receive and forward messages from different applications. When a FogBus2 component needs to send a message to another component, we import the message into the proxy server, which analyzes the message to extract the destination and forward it to the IP address of the target component according to its internal routing policy. This approach bypasses the native communication model of the FogBus2 framework, and all communication between applications is done through the proxy server.

There are two types of communication methods in the FogBus2 framework, proprietary methods and generic methods. The proprietary methods are used to communicate with fixed components, such as master and remote logger, whose IP addresses are configured and stored as global variables when most components are initialized. In contrast, the generic methods are used by all components and are called by components to transmit their IP addresses as part of the message for the target component. Therefore, to enable all components to send messages to the proxy server for processing, we need to change the source code of the FogBus2 framework so that all components are informed of the IP address of the proxy server at initialization and to unify the two types of communication methods so that components will include information about the target in the message and send it to the proxy server. As a result, this design would involve a redesign of the communication model of the FogBus2 framework. **Environment Variable** In the K3s cluster, when the application is deployed, the cluster controller will automatically create a pod to manage the container in which the application resides. However, in the YAML file, we can obtain the IP address of the created pod when configuring the container information, which allows us to pass it in as an environment variable when initializing the components of the FogBus2 framework. Then, the IP address bound to the component is the IP address of the pod and the component can transmit this address to the target component when communicating and receiving a message back.

However, in our experiments, we find that pods on different nodes have problems communicating at runtime. We trace the flow of information transmitted and find that the reason for this is the conflict between the network services configured within the cluster and the VPN used to build the hybrid computing environment. The pods possess unique IP addresses and use them to communicate with each other, but these addresses cannot be recognized by the VPN on the nodes, which prevents the information from being transferred from the hosts. To solve this problem, we have proposed two solutions:

- Solution 1: K3s uses flannel as the Container Network Interface (CNI) by default. We can change the default network service configuration of the K3s cluster and override the default flannel interface with the Wireguard Ethereum Name Service.
- Solution 2: We can change the Wireguard settings to add the interface of the network service created by the K3s controller to the VPN profile to allow incoming or outgoing messages from a specific range of IP addresses.

4 Performance Evaluation

In this section, two experiments are conducted using three real-time applications to evaluate the performance of orchestrated FogBus2 (O-FogBus2) and native FogBus2, as well as the performance of FogBus2 in the hybrid versus Cloud environment. The real-time applications used in the experiments are described in Table 2.

Application name	Tag	Description
NaiveFormulaSerialized	Formula	A mathematical formula where different parts are calculated as different tasks
FaceDetection (480P Res)	FD480	Face detection from real-time/recorded video streams at 480P resolution
FaceDetection (240P Res)	FD240	Face detection from real-time/recorded video streams at 240P resolution

 Table 2
 The list of applications




Fig. 9 Response times for Orchestrated FogBus2 (O-FogBus2) versus native FogBus2 in three applications

4.1 Experiment 1: Orchestrated FogBus2 Versus Native FogBus2

This experiment studies the performance of the FogBus2 framework deployed in K3s and compares it with the native FogBus2. In the experiment, we run the systems in the same network environment and set the same scheduling policy to ensure the reliability of the experimental results.

The environment setup for this experiment is shown in Table 1. For both deployment types, we implement the same deployment strategy to ensure fairness, with the *Master* and one *Actor* running on the Edge, and the *Remote Logger* and two other *Actors* running on the Cloud.

Figure 9 shows the response time for orchestrated FogBus2 and native FogBus2 using three applications. The red dots represent the average response time, while the top and bottom green lines represent the 95% confidence interval for the mean value. For all tested applications, when FogBus2 is running in K3s, the average response time is longer than the native FogBus2 framework by an average of 7%. This is because the management of deployments by the K3s cluster itself requires some overhead; however, given the resource management mechanisms, scheduling, and automatic container health checks provided by K3s, we believe this overhead is very lightweight and acceptable.

4.2 Experiment 2: Hybrid Environment Versus Cloud Environment

This experiment studies the performance of O-FogBus2 deployed in the hybrid computing environment versus the Cloud computing environment. Same as Sect. 4.1, the environment setup for this experiment is shown in Table 1. For the hybrid computing environment, the *Master* and one *Actor* are running on the Edge, and the *Remote Logger* and two other *Actors* are running on the Cloud. And for the Cloud environment, all the components are running on the Cloud.

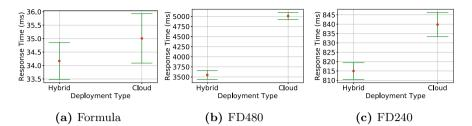


Fig. 10 Response times for Orchestrated FogBus2 (O-FogBus2) in Hybrid versus Cloud deployment

Figure 10 depicts the response time of FogBus2 deployed in hybrid and Cloud environments for three applications. For all tested applications, the average response time is shorter by up to 29% when FogBus2 is running in the hybrid environment than when FogBus2 is running in the Cloud. This is because the end users are usually located at the edge of the network and the final result should be forwarded to them. If all the components of FogBus2 are running in the Cloud, it will take longer and will face the impact of the unstable Wide Area Network (WAN). Since FogBus2 is designed for IoT devices to integrate Cloud and Edge/Fog environments, the introduction of K3 does not deprive this function, so we believe that placing the entire system in a hybrid computing environment can reasonably utilize the Cloud and Edge/Fog computing resources and improve system performance.

5 Conclusions and Future Work

In this paper, we discussed the importance of resource management to support realtime IoT applications. We presented feasible designs for implementing container orchestration techniques in hybrid computing environments. This study proposed three design patterns for deploying the containerized resource management frameworks such as the FogBus2 framework into the hybrid environment. Besides, we described the detailed configuration of K3s deployment and the integration of the FogBus2 framework using the host network approach. The Host Network Pattern connects the components of the cluster to the host network environment, using the native communication model of the FogBus2 framework by masking the internal network environment of the cluster while avoiding the network conflict problems related to VPN. Compared to the native FogBus2 framework, the new system (i.e., O-FogBus2) enables resource limit control, health check, and self-healing from failure to cope with the ever-changing number and functionality of connected IoT devices.

We identified several future works to further improve the container orchestration for efficient resource management in hybrid computing environments. Firstly, we can consider implementing elastic scalability to automatically add or remove computing resources according to the demands of IoT applications. To address this challenge, the Proxy Server and Environment Variable design approaches can be investigated to enable dynamic scalability. Secondly, lightweight security mechanisms can be embedded into the container orchestration mechanisms. As IoT devices are highly exposed to users, security and privacy become important. However, the limited resources of Edge/Fog devices create difficulties for the implementation of security mechanisms. Therefore, lightweight security mechanisms to ensure endto-end integrity and confidentiality of user information can be further investigated. Next, integrating different orchestration tools, including KubeEdge, Docker Swarm, and MicroK8s, can be considered as an important future direction. Different orchestration tools may be suitable for different computing environments, so it is essential to find the best application scenarios for them. We can explore the impact of different integrated container orchestration tools for handling real-time and non-realtime IoT applications. Also, a variety of scheduling policies can be implemented to automate application deployment and improve resource usage efficiency for clusters, ranging from heuristics to reinforcement learning techniques [2]. For example, scheduling pods to nodes with smaller memory and CPU footprints to automatically load-balancing on the cluster, or spreading replicative pods across different nodes to avoid severe system failures. Furthermore, since machine learning techniques [2, 23] are becoming mature and widely used in various fields, we can consider integrating them into the Edge/Fog and Cloud computing environment. Machine learning techniques can be used to analyze the state of the current computing environment, improve the system's ability to manage resources, and distribute workloads. As current machine learning tools are often designed for powerful servers, future research can optimize them to run on resource-constrained Edge/Fog devices. Finally, the adopted techniques can consider the requirements of specific application domains such as natural disaster management, which significantly affect human life.

References

- Gubbi J, Buyya R, Marusic S, Palaniswami M (2013) Internet of things (IoT): a vision, architectural elements, and future directions. Future Gener Comput Syst 29(7):1645–1660
- 2. Goudarzi M, Palaniswami MS, Buyya R (2021) A distributed deep reinforcement learning technique for application placement in edge and fog computing environments. IEEE Trans Mob Comput (accepted, in press)
- Aazam M, Khan I, Alsaffar AA, Huh E-N (2014) Cloud of things: integrating internet of things and cloud computing and the issues involved. In: Proceedings of the 11th International Bhurban conference on applied sciences & technology (IBCAST) Islamabad, Pakistan, 14th– 18th January, 2014. IEEE, New York, pp 414–419
- Goudarzi M, Wu H, Palaniswami M, Buyya R (2021) An application placement technique for concurrent IoT applications in edge and fog computing environments. IEEE Trans Mob Comput 20(4):1298–1311
- Mohammad Goudarzi, Palaniswami M, Buyya R (2021) A distributed application placement and migration management techniques for edge and fog computing environments. In: Proceedings of the 16th conference on computer science and intelligence systems (FedCSIS). IEEE, New York, pp 37–56

- Ujjwal KC, Garg S, Hilton J, Aryal J, Forbes-Smith N (2019) Cloud computing in natural hazard modeling systems: current research trends and future directions. Int J Disaster Risk Reduct 38:101188
- 7. Buyya R, Srirama SN (2019) Fog and edge computing: principles and paradigms. Wiley
- Dastjerdi AV, Buyya R (2016) Fog computing: helping the internet of things realize its potential. Computer 49(8):112–116
- 9. Goudarzi M, Palaniswami M, Buyya R (2019) A fog-driven dynamic resource allocation technique in ultra dense femtocell networks. J Network Comput Appl 145:102407
- Shi W, Cao J, Zhang Q, Li Y, Lanyu X (2016) Edge computing: vision and challenges. IEEE Internet Things J 3(5):637–646
- Bali A, Gherbi A (2019) Rule based lightweight approach for resources monitoring on IoT edge devices. In: Proceedings of the 5th International workshop on container technologies and container clouds, pp 43–48
- Deng Q, Goudarzi M, Buyya R (2021) Fogbus2: a lightweight and distributed container-based framework for integration of IoT-enabled systems with edge and cloud computing. In: Proceedings of the international workshop on big data in emergent distributed environments, pp 1–8
- Cai Z, Buyya R (2022) Inverse queuing model based feedback control for elastic container provisioning of web systems in Kubernetes. IEEE Trans Comput 71(2):337–348
- Rancher Labs (2021) K3s—lightweight Kubernetes. https://rancher.com/docs/k3s/latest/en/. Accessed 24 Jan 2022
- Todorov MH (2021) Design and deployment of Kubernetes cluster on Raspberry pi OS. In: Proceedings of the 29th National conference with international participation (TELECOM). IEEE, New York, pp 104–107
- Rancher Labs (2021) Architecture. https://rancher.com/docs/k3s/latest/en/architecture/. Accessed 24 Jan 2022
- Rodriguez MA, Buyya R (2019) Container-based cluster orchestration systems: a taxonomy and future directions. Software: Pract Exp 49(5):698–719
- Zhong Z, Buyya R (2020) A cost-efficient container orchestration strategy in Kubernetes-based cloud computing infrastructures with heterogeneous resources. ACM Trans Internet Technol (TOIT) 20(2):1–24
- Goethals T, De Turck F, Volckaert B (2019) Fledge: Kubernetes compatible container orchestration on low-resource edge devices. In: Proceedings of the international conference on internet of vehicles. Springer, Berlin, pp 174–189
- Pires A, Simão J, Veiga L (2021) Distributed and decentralized orchestration of containers on edge clouds. J Grid Comput 19(3):1–20
- Alam M, Rufino J, Ferreira J, Ahmed SH, Shah N, Chen Y (2018) Orchestration of microservices for IoT using docker and edge computing. IEEE Commun Maga 56(9):118–123
- 22. Ermolenko D, Kilicheva C, Muthanna A, Khakimov A (2021) Internet of things services orchestration framework based on Kubernetes and edge computing. In: Proceedings of the IEEE conference of russian young researchers in electrical and electronic engineering (ElConRus). IEEE, New York, pp 12–17
- 23. Agarwal S, Rodriguez MA, Buyya R (2021) A reinforcement learning approach to reduce serverless function cold start frequency. In: Proceedings of the 21st IEEE/ACM international symposium on cluster, cloud and internet computing (CCGrid). IEEE, New York, pp 797–803